

Pontone /





Pontone / Speaking in volumes

The Pontone Sofa is one that speaks volumes without making much visual noise, communicated through the folded details of its armrest, its pointy shapes, and the lines of its loose cushions. Elevated by recessed legs in black stained oak, the modular design can be further modified with back and lumbar cushions.

DESIGNER

365 North

CATEGORY

Modular sofas

TEST

EN 16139

ASSEMBLY

Assembled upon receipt

LEGS

Black stained solid wood

STRUCTURE INTERIOR

Frame made of solid wood and MDF with nozag spring system

SEAT

High-resilient, variable density, polyurethane foam with a cover of down/ feathers and ball fibres in a downproof cambric divided into channels

BACK

Down/feathers and ball fibres in a downproof cambric divided into channels

BACK CUSHION

100% down/feathers

COVER

Loose

MAINTENANCE

Loose seat- and back cushions, or filling with down and feathers, should be patted down regularly to maintain their shape. Cushions and scatters should be shaken and fluffed up regularly to maintain their shape. To ensure the longevity of your product, please follow our care and maintenance guides. All guides can be downloaded at wendelbo.com/care

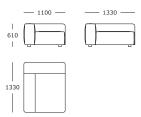
WARRANTY

5 years



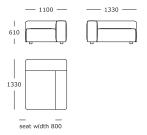
Module 1

Small, high arm, left XL



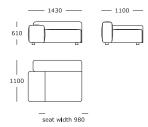
Module 2

Small, high arm, right XL



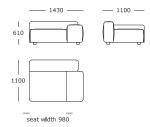
Module 3

Small, low arm, left L



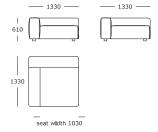
Module 4

Small, low arm, right L



Module 5

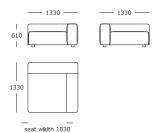
Medium, high arm, left XL



Module 6

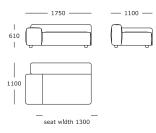
seat width 800

Medium, high arm, right XL



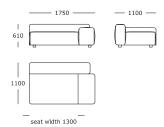
Module 7

Medium, low arm, left L



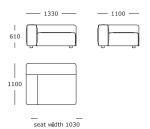
Module 8

Medium, low arm, right L



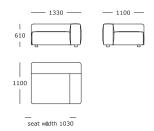
Module 9

Medium, high arm, left L



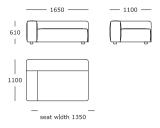
Module 10

Medium, high arm, right L



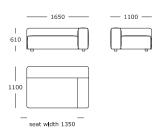
Module 11

Large, high arm, left L



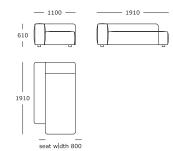
Module 12

Large, high arm, right L



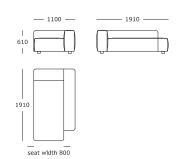
Module 13

Terminal, high arm, left



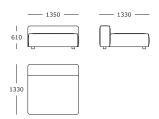
Module 14

Terminal, high arm, right



Module 15

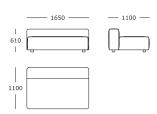
Centre, XL





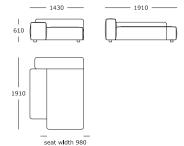


Centre



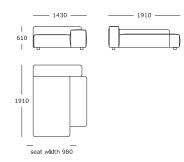
Module 17

Terminal, low arm, left



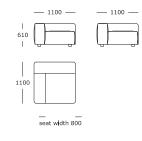
Module 18

Terminal, low arm, right



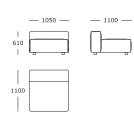
Module 19

Side/corner module left



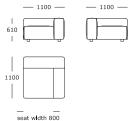
Module 20

Centre



Module 21

Side/corner module right



High arm

Low arm



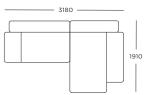
Configuration 1

Modules 5 + 8




Configuration 2

Modules 7 + 18



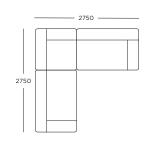
Configuration 3

Modules 7 + 8



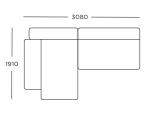
Configuration 4

Modules 11 + 21 + 12



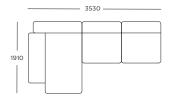
Configuration 5

Modules 17 + 16



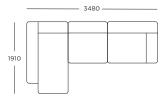
Configuration 6

Modules 17 + 20 + 20



Configuration 7

Modules 13 + 20 + 10



Configuration 8

Modules 11 + 20 + 12

